# **Division Companies at a Glance**

ITOCHU Corporation and Subsidiaries Years ended March 31

## **Textile Company**



### **Main Products and Services**

- Textile materials
- Fabrics
- Apparel products
- Fashion goods and accessories
- Industrial textiles
- Branded products based on total lifestyle-theme including apparel, food, and living

Net Income Attributable to ITOCHU / Total Assets / ROA



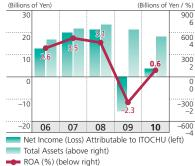
ROA (%) (below right)

## **Machinery Company**

### **Main Products and Services**

- · Gas, oil, and petrochemical plants
- Ships Automobiles
- Rolling stock
- Power-generating equipment
- Construction machinery
- Devices and businesses related to water resources and the environment
- Devices and businesses related to renewable and alternative energy
- IPP / IWPP (independent power provider / independent water power provider) and investment, project development, operational management, and maintenance related to other social / industrial infrastructure

### Net Income (Loss) Attributable to ITOCHU / Total Assets / ROA



## **ICT, Aerospace & Electronics Company**



### **Main Products and Services**

- Systems and related equipment for computers and information processing
- Internet-related business
- Programming supply and entertainment-related business
- Broadcasting and communication business
- Equipment for broadcasting and communication services
- Mobile equipment and services · Aircraft and in-flight equipment
- Air transportation management systems
- Space-related equipment
- Security equipment
  Industrial machinery
- Semiconductor equipment
- Electronic devices / electronics-related equipment

## Net Income Attributable to ITOCHU / Total Assets / ROA



ROA (%) (below right)


## **Energy, Metals & Minerals Company**



- **Main Products and Services**
- Iron ore
- Coal
- Aluminum
- Steel scrap
- Steel products
- Crude oil
- Petroleum products
- LPG
- LNG
- Nuclear fuel Bioethanol
- Natural gas
- Emission credits
- Biomass

#### Net Income Attributable to ITOCHU / Total Assets / ROA (Billions of Yen (Billions of Yen / %)





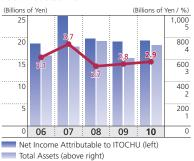
# Chemicals, Forest Products & General Merchandise Company



### **Main Products and Services**

- Building materials
- Logs and lumber
- Woodchips, pulp, paper
- Biomass fuels (woodchips, pellets, etc.)
- Natural rubber, tires
- Cement, glass, ceramic products
- Shoes
- Basic chemicals
- Fine chemicals
- Pharmaceutical products
- Inorganic chemicals
- Plastics
- Various consumer products
- Rechargeable-battery-related materials

Net Income Attributable to ITOCHU / Total Assets / ROA



ROA (%) (below right)

## Food Company

### **Main Products and Services**

- Wheat and barley
- Vegetable oils
- Soybeans and corn
- Beverage materials (juice, coffee)
- Sugar, sweeteners
- Dairy products
- Marine, livestock, and agri products • Frozen foods
- Processed foods and pet foods · Soft drinks and liquor

#### Total Assets / ROA (Billions of Yen) (Billions of Yen / %) 30

Net Income Attributable to ITOCHU /



## Finance, Realty, Insurance & Logistics Services Company



## **Main Products and Services**

- Foreign exchange and securities trading, asset management business
- Loans
  FX margin account trading
- Credit card / shopping credit
- Other financial services
- Property development, sales and purchase, and asset management
- Brokerage and advisory service
- Equity investment to funds
- Private finance initiatives (PFIs)
- House construction
- REIT management Golf courses
- Insurance agent and insurance broker
- Domestic and international 3PL
- Chartering

### Net Income (Loss) Attributable to ITOCHU / Total Assets / ROA

